



FX Magnum SERIES



Designed and built with luxury in mind, our Magnum Series of touring caravans are built to suit your individual style. With everything you need for two to travel in style and comfort.













For the ultimate in touring luxury...



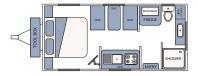
24 FT FX MAGNUM RC



18'2 FX MAGNUM RD



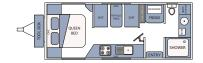
18'2 MAGNUM CD




18'6 FX MAGNUM RD



19'6 FX MAGNUM RD



20'9 FX MAGNUM RD



22' FX MAGNUM CD

FX Magnum SERIES

UPGRADE AVAILABLE

Ask about our upgrade packages to customise your caravan to suit your requirements!



Visit our website for individual specifics on your chosen model!

EXTERNAL FEATURES

- composite external cladding
- double height checker plate sides
- •multiple skylights & roofhatch to each model
- fully insulated
- external drop down picnic table
- external grab handles to each corner
- •roll out awning •fully lockable tunnel boot
- pull out entry step with checkerplate internal step well
- double glazed euro windows
- •toolbox on A-frame with generator slide
- •2 x 12V roof hatches located in ensuite and shower

INTERNAL FEATURES

- premium vinyl flooring on one piece structural treated & coated plywood flooring
- •smoke detector & fire extinguisher
- under bed storage
- •full height upholstered bed head on queen size inner spring mattress
- •recessed cooktop with laminex lid
- decorative modern tapware
- high gloss cupboard doors
- soft open gas struts on over head cabinets
 internal TV bracket
- •Laminex benchtops •full ensuite
- annahide upholstery with exposed stitching

PLUMBING & ELECTRICAL FEATURES

- •3-way 184lt fridge/freezer •gas bayonet
- •2 x 95L water tanks with 12v pump
- •95L grey water tank •2 x batteries
- •2 x 9kg gas bottles & regulator
- •gas/electric hot water system
- •full oven and/or 3 x gas, 1 x 240v hot plates
- •stainless kitchen sink with decorative modern tapware •2.5kg washing machine
- •rooftop antenna with 24" smart LED/LDC T.V
- Double Din touch screen DVD/CD radio player
- Internal and external speakers
- 12v/USB port to external picnic table
- •12 pin trailer plug & anderson plug
- •2 x 170w solar panels •reverse camera
- •BM PRO 30-35 battery management system
- •microwave IBIS roof air con (reverse cycle)

CHASSIS FEATURES

- •6" heavy duty chassis •extended A-frame
- •8 inch jockey wheel •3 inch raiser
- break safe system
- galvanised wheel arches and water tank protection • chassis mounted battery box
- quick release drop down stabiliser jacks
 Single Axle
- •245/75/R16 A/T tyres & 16"alloy wheels
- •2700kg torflex suspension Tandem Axle
- •235/75/R15 A/T tyres & 15"alloy wheels
- •3200kg leaf spring suspension rocker roller



Get to know us...

We work with you to determine the best design for your unique Great Escape Caravan, we ask both what you need, and what you have on your wish list for your home away from home.

Whether it is one of our well-loved established caravan designs or something unique, customised to your needs we will deliver the perfect caravan to meet your exact individual needs.

Contact us today!